# GREATER EASTSIDE

third quarter 2018 market review





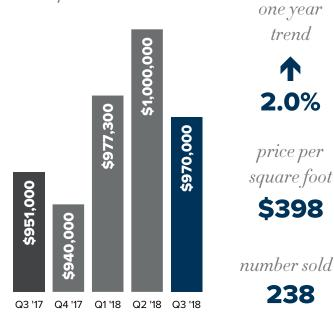
LOCALINSEATTLE.COM

206.232.0446 | windermeremercerisland.com

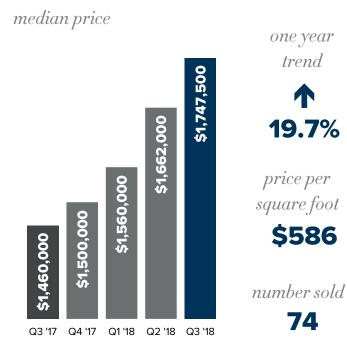
## Q3 EASTSIDE quarterly report



median price

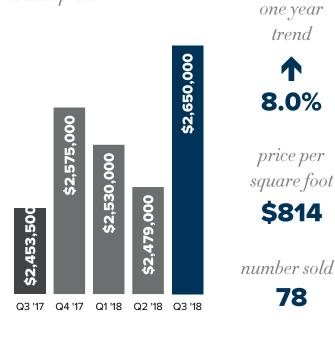


#### **MERCER ISLAND**



WEST BELLEVUE (W OF I-405)

median price



#### EAST BELLEVUE (E of I-405)



© Copyright 2018 Windermere Mercer Island. Information and statistics derived from Northwest Multiple Listing Service.

LOCALINSEATTLE.COM

Community info and market data for Seattle, Mercer Island & the Eastside

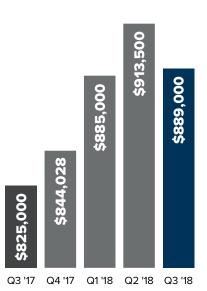


## Q3 EASTSIDE quarterly report



#### **EAST OF LAKE SAMMAMISH**

median price



7.8%

one year

trend

price per square foot

\$353

number sold 600

#### REDMOND

median price \$945,000 \$917,500 \$817,500 \$800,000 \$780,000 Q3 '17 Q4 '17 Q1 '18 Q2 '18 Q3 '18

one year trend



price per square foot

\$357

number sold

190

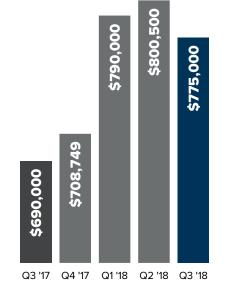
**KIRKLAND** 

median price





WOODINVILLE



one year trend



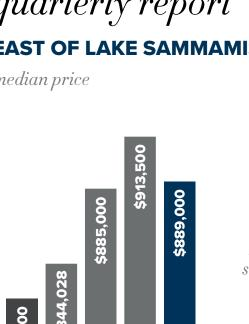
price per square foot

\$344



531

© Copyright 2018 Windermere Mercer Island. Information and statistics derived from Northwest Multiple Listing Service.



#### A savvy way to search HOMES & STATS ONLINE



Looking for real-time information on today's real estate market? If so, your search is over!

We publish weekly residential and waterfront reports, along with monthly and quarterly overviews, to **LocalinSeattle.com**, providing a summary analysis of what's happening each week in 18 different residential and condo micro-markets throughout Seattle, Mercer Island and the Eastside.

In addition to statistical data, you'll find resources for researching homes and neighborhoods, community profiles, maps, links and school data. And, you can search for every property listed for sale–by any real estate company on **WindermereMI.com**.



PREMIER PROPERTIES & RELOCATION SPECIALIST

### 206.390.5723

#### Anni@AnniZilz.com · AnniZilz.com

WRE/MERCER ISLAND







